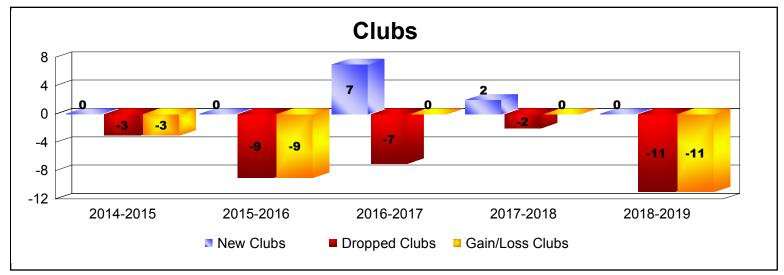
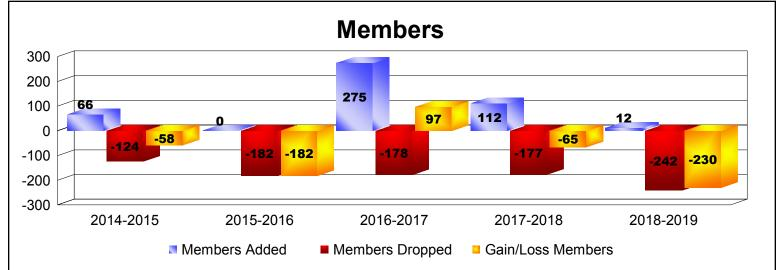
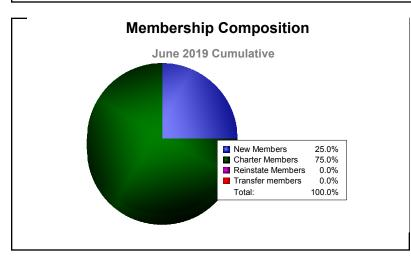
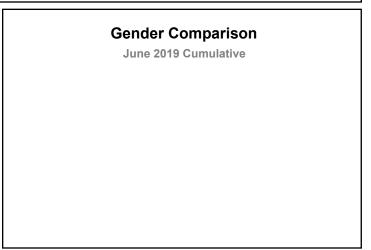
District 301 B1 As of June 2019 Cumulative

Year	New Clubs	Dropped Clubs	Gain/ Loss Clubs	New Members	Charter Members	Reinstate Members	Transfer Members	Total Member Added	Total Members Dropped	Gain/ Loss Members
2014-2015	0	-3	-3	40	12	1	13	66	-124	-58
2015-2016	0	-9	-9	0	0	0	0	0	-182	-182
2016-2017	7	-7	0	113	162	0	0	275	-178	97
2017-2018	2	-2	0	24	83	5	0	112	-177	-65
2018-2019	0	-11	-11	3	9	0	0	12	-242	-230
Average	2	-6	-5	36	53	1	3	93	-181	-88









MBR0065 Page 1 of 2 10/3/2019 3:09:44PM

District 301 B1 As of June 2019 Cumulative

Year	New Clubs	Dropped Clubs	Gain/ Loss Clubs	New Members	Charter Members	Reinstate Members	Transfer Members	Total Member Added	Total Members Dropped	Gain/ Loss Members
2014-2015	1	0	1	126	25	2	8	161	-252	-91
2015-2016	0	0	0	99	16	18	1	134	-178	-44
2016-2017	1	0	1	222	20	8	1	251	-106	145
2017-2018	1	0	1	212	26	59	1	298	-209	89
2018-2019	2	0	2	64	53	34	0	151	-314	-163
Average	1	0	1	145	28	24	2	199	-212	-13

